Head Office: ARB Corporation Ltd Postal Address: PO Box 105, Kilsyth 3137 Australia Street Address: 42 - 44 Garden Street Kilsyth, Victoria 3137 Australia

Tel: +61 3 9761 6622 • Fax: +61 3 9761 6807

www.arb.com.au ABN 31 006 708 756

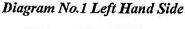
NISSAN GU PATROL: REAR SWAY BAR EXTENSION BRACKET KIT

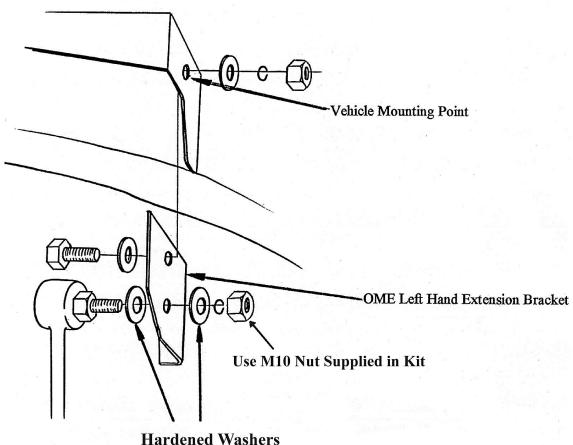
Part Number FK18

FITTING INSTRUCTIONS

PROCEDURE:

1. Unbolt both ends of the OE sway bar from the chassis mounting points.



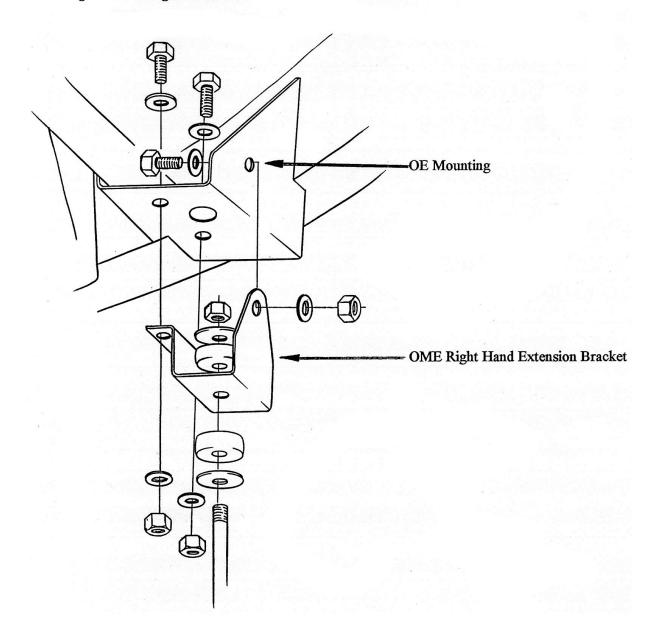


2. Place OME left hand extension bracket inside the vehicle mounting point using the 10mm bolt supplied and tighten securely.

APPLY THREAD LOCK TO ALL THREADS

Note: Right angle fold to chassis.

Diagram No.2 Right Hand Side



- 3. Place right hand OME extension bracket up against OE mount (as per Diagram No. 2) aligning the two holes that mount the sway bar extension arm and clamp in position. Using an 8mm bit, drill the three original mounting holes and securely bolt together using the 8mm bolts, nuts and washers supplied.
- 4. Refit the sway bar extension arms into the OME extension brackets and tighten correctly.